















CALIBER 80

Caliber 80 is an extremely efficient compact in-ground drive-over LED up-light, designed for optical excellence and engineered for complete resilience.

Caliber 80 renders an additional draining system as unnecessary. Caliber 80 features the unonovesette Smart Shield system, complete with an integrated constant current driver, which allows the luminaire to be powered in parallel with a 24Vdc constant voltage power supply. Easy dimming is supported via a 24Vdc dimmable power supply or by a DALI or DMX system.

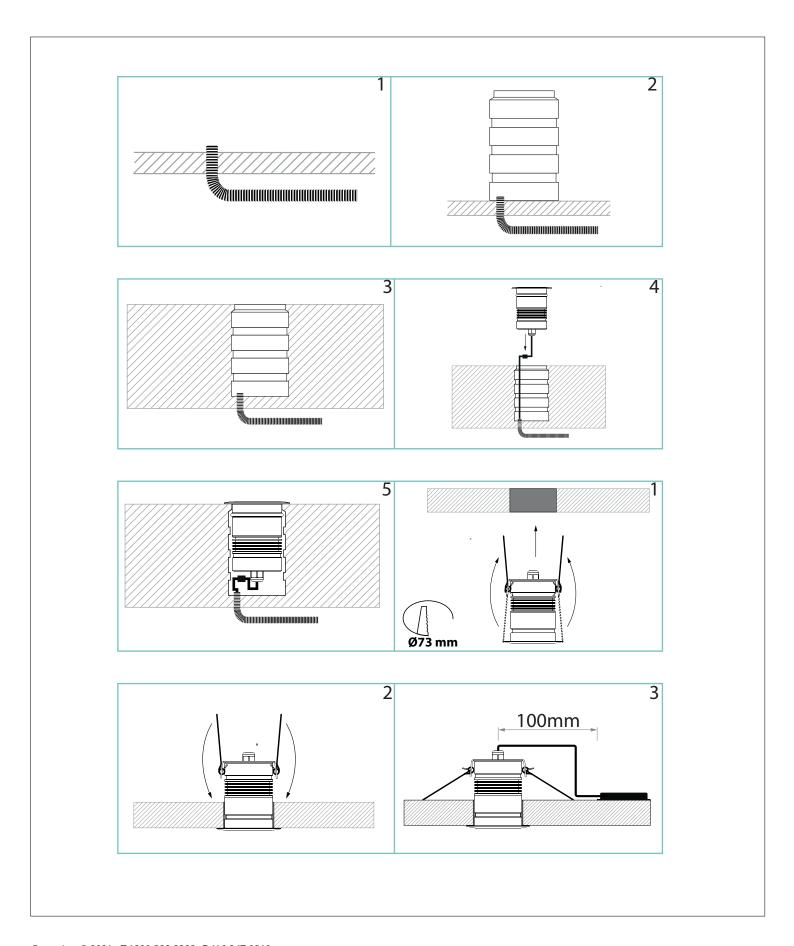
A housing box or fixing spring accessory are available for convenient ground installation.

NOTE! "Constant Voltage Drivers"

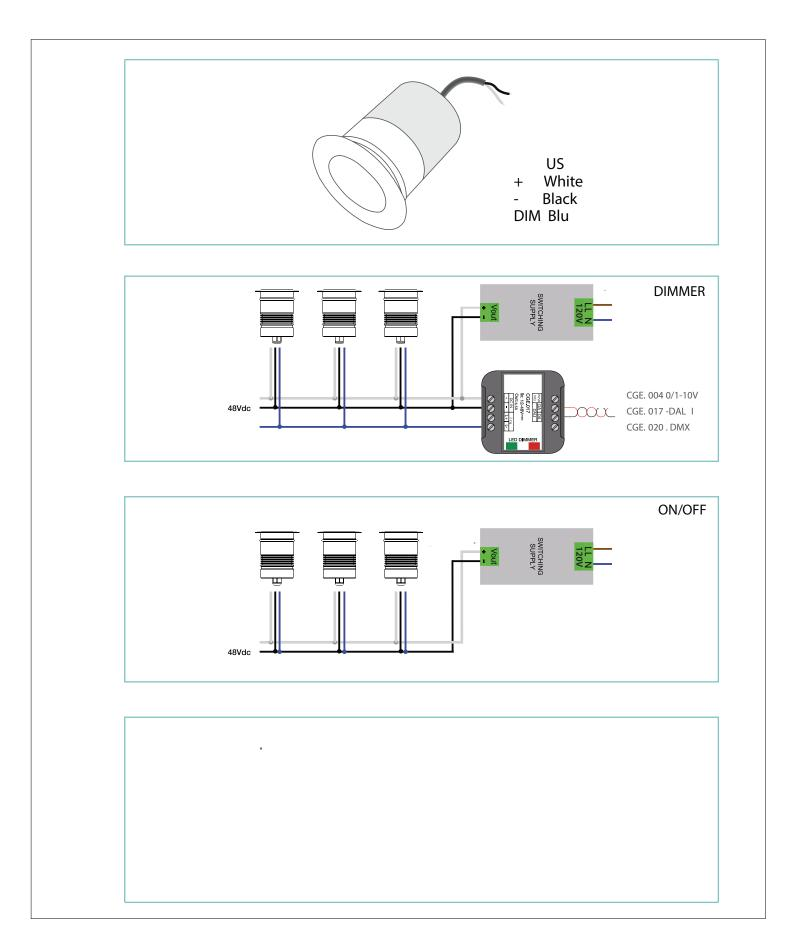


This fixture is guaranteed only if installed with constant voltage drivers, supplied by Zaneen.











TECHNICAL DATA

Body: Stainless Steel AISI316L / Aged brass
Glass: Extra clear tempered / frosted glass 6mm
Finishes: Stainless Steel AISI316L / Aged brass

Installation: Housing box / Fixing Springs
Power Supply Cables: 35 cm NS20N PCP 2x0.5 mm²
Power Supply: Constant voltage 24Vdc Max

Power Consumption: 5 Watt / 9 Watt

CRI: >90

Bin selection: Binning free 2 step MacAdam's

Lumen Output: 350lm / 680lm Working Temperature: −20°C +45°C

IP Rating: IP68 (not for permanent immersion)

Insulation Class: III
IK: 08
Weight: 570 q

Optics: 10° / 30° / 10°x 45°

Energy Rating: A++

Colour Temperature: 2700K / 3000K / 4000K

Lifetime LED: 100000 hrs
Photo biological risk: RG0 / RG1
Max temperature (Ta 25°C): 55°C

WARNING!

Do not cover the light fixture, make sure it is guaranteed the cooling of the lamp.

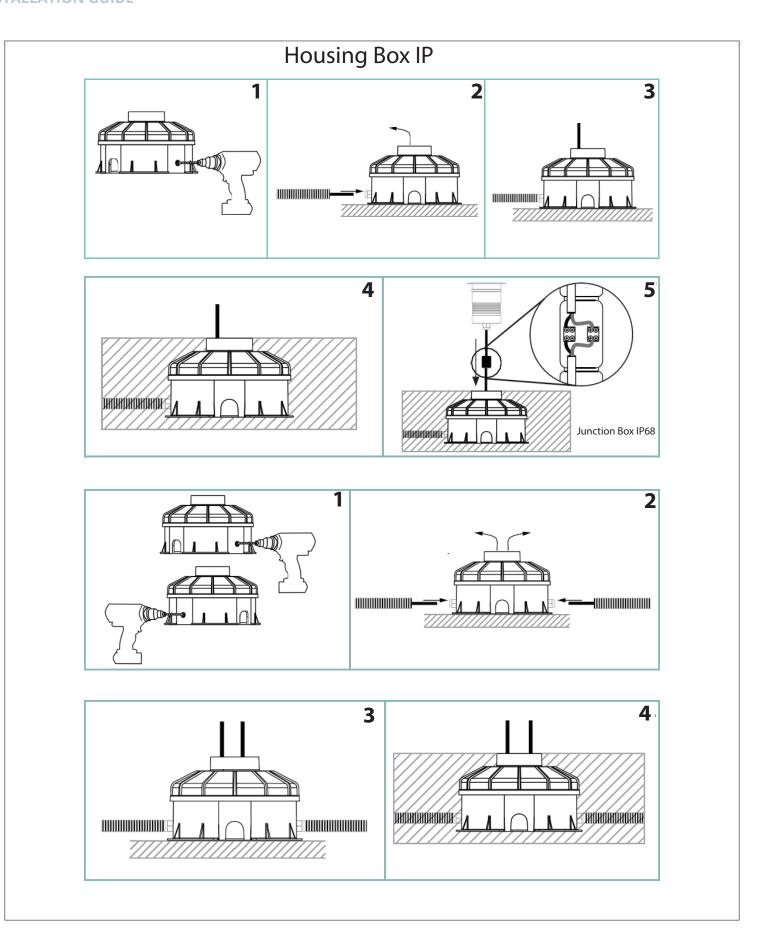
Never connect or disconnect the fixture when the driver is powered.

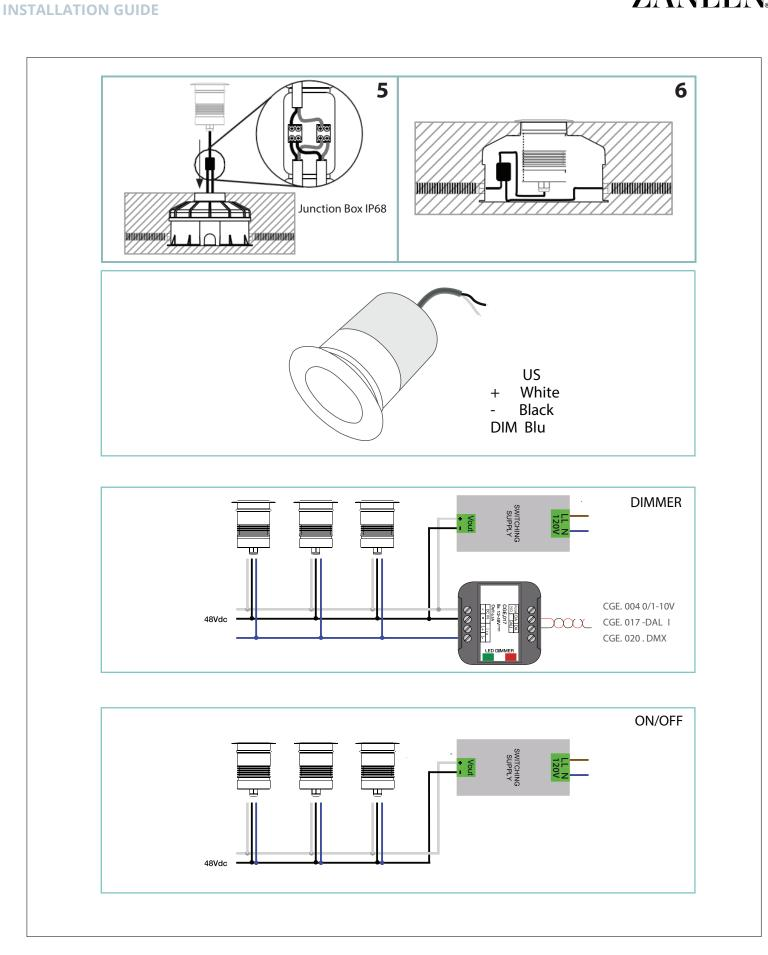


The safety of the fitting is guaranteed by the correct use of the following instructions. It is therefore necessary to keep them.

When carrying out all assembly, maintenance and fixture replacement operations, make sure that the power is off.

The fitting should be installed by qualified installers.







IMPORTANT

Post Sales Support HQ 1-800-388-3382 support@zaneen.com









ΕN

- Installation and electrification must be carried out by a qualified electrician, only.
- Observe all relevant building codes and regulations.
- Prior to installation or repair: disconnect power; it is the installer's responsibility to ensure for all electrical, mechanical and thermal compatibility.
- The LED light source contained in this fixture shall only be replaced by Zaneen, or a person approved by Zaneen.
- Recommendations: Keep the instruction sheet(s) in the event of maintenance and/or disassembly.

Access detailed specification sheets and the warranty policy on the product page at zaneen.com.

FR

- L'installation et l'électrification doivent être effectuées uniquement par un électricien qualifié.
- Respectez tous les codes du bâtiment et réglementations en vigueur.
- Avant l'installation ou la réparation: débranchez l'alimentation électrique; Il incombe à l'installateur des'assurer de la compatibilité électrique, mécanique et thermique.
- La source de lumière LED contenue dans ce luminaire ne doit être remplacée que par Zaneen, ou une personne approuvée par Zaneen.
- Recommandations: Conservez la (les) fiche (s) d'instructions en cas de maintenance et / ou de démontage

Accéder aux fiches techniques détaillées et à la politique de garantie sur la page du produit sur zaneen.com